SLEEP SERIES



General Product Information

- 900 lb Weight Capacity
- Back cushion folds down to reveal sleep surface
- Clean-out function in both sofa and sleep position for ease of cleaning
- Customizable with multiple seat widths, arm styles/ widths, and leg styles
- Separate seat and sleep surfaces
- Blue sleep surface material is anti-microbial, bleach cleanable, and moisture resistant
- Size footprint remains same when converted to sleep position

To Specify, See Product Builder on Following Pages

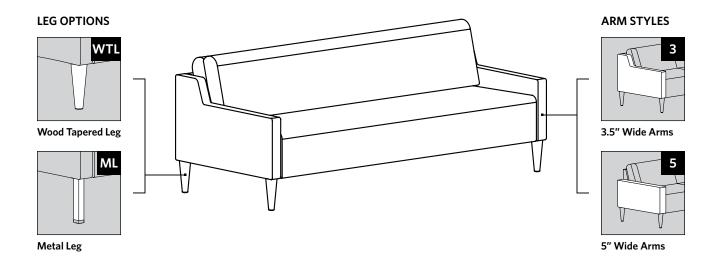




Visual Option Guide

This page illustrates the choices available to customize the Kenzley Sleep Sofa to your specific needs. The following pages include pricing and a table to guide you in building a product model number based on your selected specifications.

The Kenzley Sleep Sofa is available in two (2) standard seat widths: 78" and 70".







Urethane

POWER



Hospital Grade Power



Solid Surface



Thermofoil







Base Model Pricing

Select base pricing below dependent on your selection of 78" seat width (K7833) or 70" seat width (K7033), and selected textile grade.

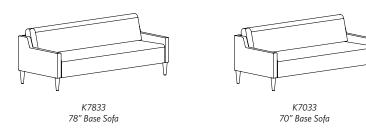
Base models are standard with upholstered 3.5" wide arms and wood tapered legs. Selections made on the following page will affect the model number and list price.

K7833 - 78" Seat Width Base Sofa with 3.5" Arms

Dimension	ns	Overall -		Sec	at —						
		W D	Н	W D		COI	M: 9.3 yds				
	8	84 35.5	32	77 21.	5 17.75	Wt Ca	p: 900 lb				
D				Back H 15	Arm H 24.75	Unit Weigl	ht: 175 lb**	**We	eight will var on selected	•	
Pricing	СОМ	Dillon/Carson	A_5	B ₆	C ₇	D ₈	E ₉	F ₁₀	G ₁₁	H ₁₂	I ₁₃
	5789	6179	6369	6659	6899	7319	7629	8099	8819	9599	10319

K7033 - 70" Seat Width Base Sofa with 3.5" Arms

Dimension	ns	c	Overall –		_	– Seat	: —						
		W	D	Н	W	D	Н	CON	1: 9 yds				
	7	6.5	35.5	32	69.5	21.5	17.75	Wt Ca	o: 900 lb				
					Back 15		Arm H 24.75	Unit Weigh	t: 173 lb*	**We	eight will var on selected	•	
Pricing	СОМ	Dillon	Carson	A ₅	В ₆		C ₇	D ₈	E ₉	F ₁₀	G ₁₁	H ₁₂	I ₁₃
	5629	60	019	6209	649	9	6739	7159	7469	7939	8659	9439	10159

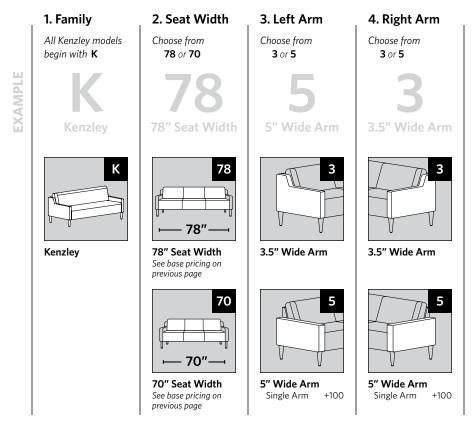






Build Model Number by Selecting One Option from Each Column

Specify any additional options, along with textile/s and finishes. Add associated list prices from your selections below to the base model price on the previous page.



Available Options

	ARM CAP OPTIONS	See pg 2 f	or finishes	ADDITIONAL FEATURES & OPTIONS			
		3.5" Arms	5" Arms	POWER	Hospital Grade Powe	r Outlet ¹ 569	
U	Urethane	169	229	CAL	CAL TB133	See pg 9	
J1	Solid Surface - Group 1	619	1139	Z	Multi Cover	Use Pricing for Highest Grade	
J2	Solid Surface - Group 2	819	1399	MB	Moisture Barrier	See pg 11	
Т	Thermofoil	139	229			Power Placement:	
F	Fully Upholstered Arms	Standard	Standard		0	If 3.5" Left Arm selected- front of raised back arm	
	LEG OPTIONS					, one of raisea back ann	
WTL ML	Wood Tapered Legs Metal Legs		Standard 279		□ □ □ □ □ □ □ □ □ □ □ □ □ □ □ □ □ □ □	If 5" Left Arm selected- front of left (facing) arm	

1(2) USB Ports, (1) 120 V Power Outlet





